1. Interface diagram

There are two types of external output connectors, namely two 4-pin SH connectors and RJ45 connectors, as shown in the following figure.

- ➤ The 4-pin SH connector provides DC12V power ports and RS485 communication ports.
- ➤ The 4-pin SH connector provides switching input/output interfaces.
- > RJ45 connector provides network digital video output.

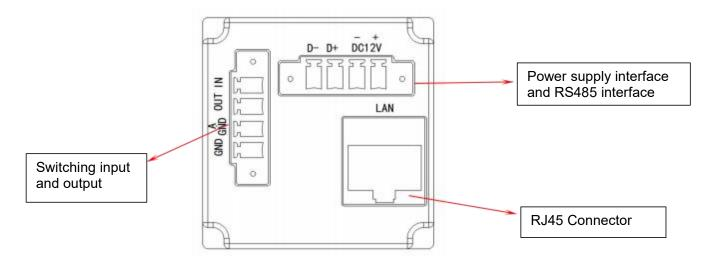
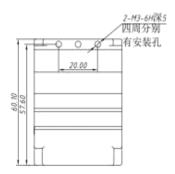
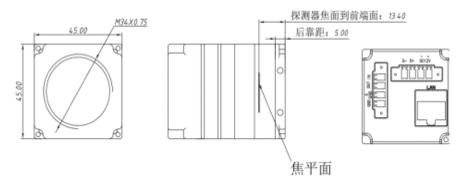


Figure 2 Interface board connector definition

2.Structural dimensions





Structure and dimensions of the NX23